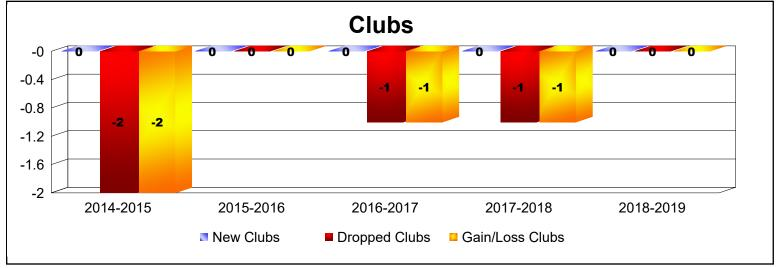
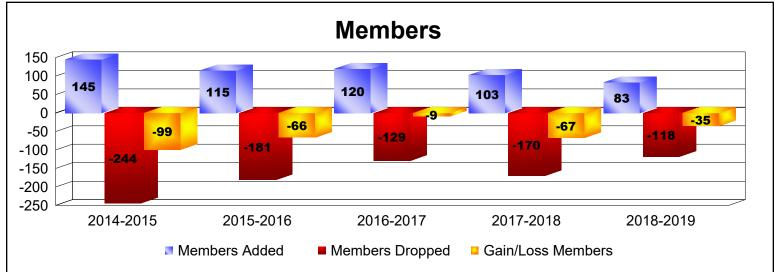
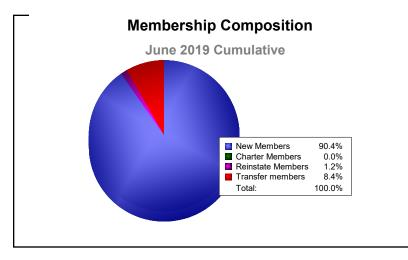
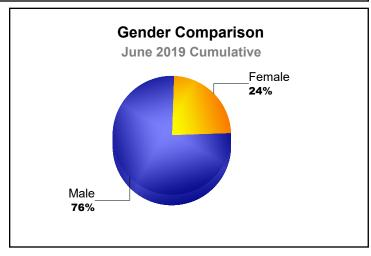
District 5 NE As of June 2019 Cumulative

Year	New Clubs	Dropped Clubs	Gain/ Loss Clubs	New Members	Charter Members	Reinstate Members	Transfer Members	Total Member Added	Total Members Dropped	Gain/ Loss Members
2014-2015	0	-2	-2	120	7	14	4	145	-244	-99
2015-2016	0	0	0	98	5	9	3	115	-181	-66
2016-2017	0	-1	-1	114	0	2	4	120	-129	-9
2017-2018	0	-1	-1	93	0	4	6	103	-170	-67
2018-2019	0	0	0	75	0	1	7	83	-118	-35
Average	0	-1	-1	100	2	6	5	113	-168	-55









MBR0065 Page 1 of 1 10/23/2019 1:29:16PM